
# tyco | Electronics



Micro-MaTch Miniature Connector System

### **Table of Contents**

Miniature Connector System	2
System Overview/Technical Data	3
Applications 3D	4
Applications 2D	5
Female-on-Board Connector Top Entry	6
Female-on-Board Connector Side Entry	7
Female-on-Board Connector Surface Mount Device (SMD)	8
Male-on-Board Connector	9
Male-on-Wire Connector	10
Paddle Board Connector	11
Crimp On Snap In (COSI) Connector	12
Specials	13
Application Tooling	14 & 15
Lead Assembly & Sample Box	16

### **AMP Micro-MaTch Miniature Connector System**

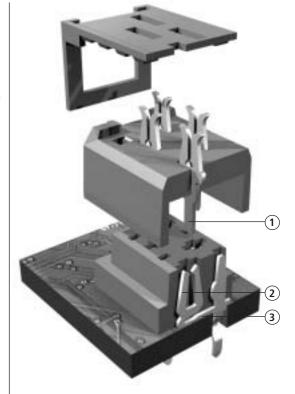
Miniaturization and the trend towards higher density of electronic functions on a substrate led to the introduction of smaller interconnection systems. The AMP Micro-MaTch connector family, with it's contact spacing of 1.27 mm, fully complies with the electronic packaging requirements of today and the future. The system offers a range of board and wire connectors, enabling a variety of wire-to-board and board-to-board interconnections. The AMP Micro-MaTch contact concept shown on this page is essentially different from other systems available.

By its design the traditional failure mode in tinplated connections, fretting corrosion, is prevented. Due to an additional positioning spring in the female part, relative movements caused by vibrations/thermal expansion between male and female contacts are absorbed. By preventing movements on the contact spot, a gas tight connection can be guaranteed under all circumstances.

The contact spring is located in the board connector and not in the cable connector, which is usually the case. The counter part, incorporated in the cable connector, is a simple pin, either with an insulation displacement section, suitable for the mass-termination of cable or with a kinked solder leg to be soldered onto a PC Board. The separation of these two basic functions of the contact system - contact force generation and wire termination -, enables the independent optimization of both functions and also leads to relatively simple contact shapes.


Because of their shapes contacts can be post-plated, leaving no bare edges in the contact and wire slot area. The contact spring system features an additional spring member - the positioning spring - which compensates positional tolerances. In this way the contact spring can be fully optimized for its basic function, so that the relatively high contact force, required for tin plated contact systems, can be guaranteed under all circumstances.

The Micro-MaTch contact spring system is absolutely fretting corrosion proof by its design.



- 1. Contact Pin
- 2. Contact Spring
- 3. Positioning Spring

## System Overview Technical Data



**Technical Data** 

Centerline: 1.27 mm (staggered) **Number of Positions:** 4, 6, 8, 10, 12, 14, 16, 18, and 20 positions

**Contact Material:** Phosphor bronze **Contact Finish:** 

**Housing Material:** Thermoplastic polyester, red, glass-filled

For surface mount versions polyamide 4.6

Flammability rating: per UL 94 V-0

**UL-recognized:** File E28476 Vol. 23 Section 4 10 M $\Omega$  max. **Contact Resistance:** 

**Insulation Resistance:**  $1.000~\text{M}\Omega$  min.

**Nominal Voltage:** 230 V

**Current Rating:** 1.5 A max. Temperature Range: -40 °C to +105 °C (operating)

Mating Force: 5N max. per contact **Unmating Force:** 1N min. per contact

**Minimum Contact Force:** 2N min.

108-19052 **AMP Product Specification: AMP Application Specification:** 114-19016, 114-19051

PC Board Connectors

PC Board Thickness: 1.6 mm nominal PC Board Hole Diameter: 0.8 mm for solder connectors

**Ribbon Connectors** 

Cable Type: Ribbon cable, UL Style 2651 **Conductor Spacing:** 1.27 mm (.050") Conductor Diameter: Solid 0.30 mm diameter

Stranded 0.08 mm<sup>2</sup>

7 x 0.12 - 0.13 mm (other diameters and/

or configurations on request)

**Insulation Type:** semi-rigid PVC **Insulation Diameter:**  $0.9 \pm 0.1 \text{ mm}$ 

Discrete Wire (COSI) Connectors

AWG 28-24 and 24-20 Cable Type:

### Applications (3 dimensions)

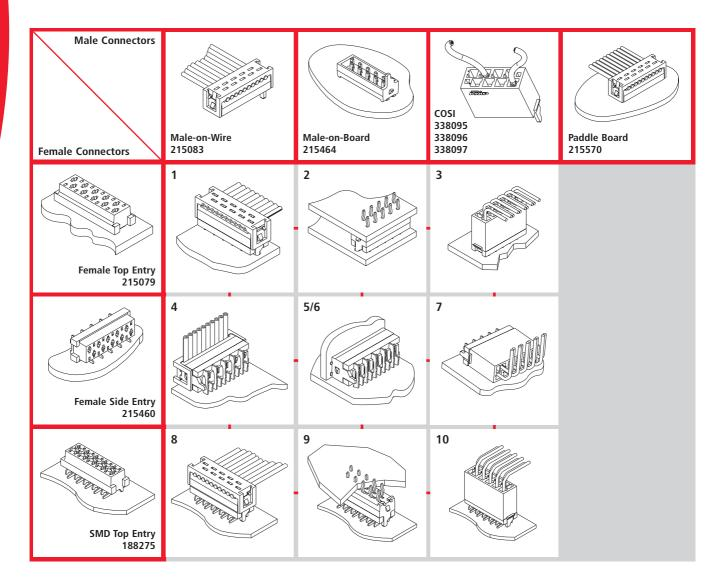


Image	Description (see also page 5)
1	Wire-to-Board through hole
2	Board-to-Board through hole
3	Wire-to-Board (discrete wire), through hole
4	Wire-to-Board right angle, through hole
5	Board-to-Board right angle, through hole
6	Board-to-Board right angle, through hole
7	Wire-to-Board right angle (discrete wire), through hole
8	Wire-to-Board surface mount
9	Board-to-Board surface mount, through hole
10	Wire-to-Board (discrete wire), surface mount

### Applications (2 dimensions)

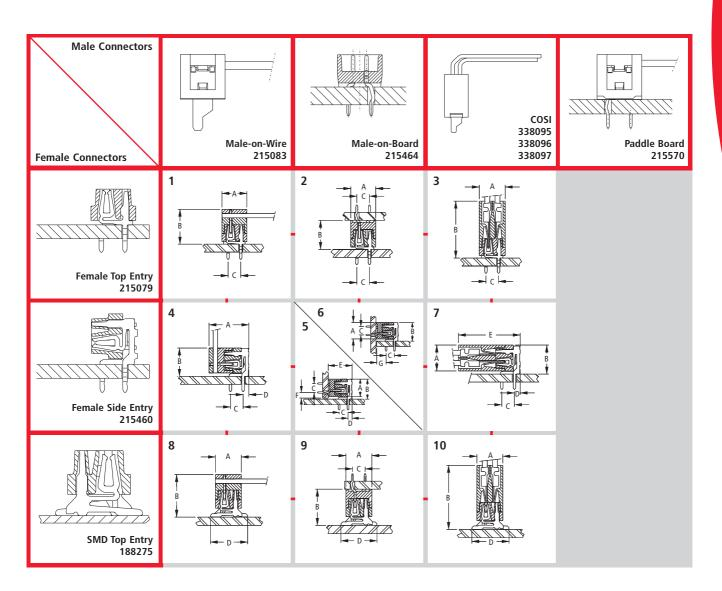



Image	A (max)	B (max)	С	D (max)	E (max)	F(max)	G (max)
1	5.2	7.5	2.54	-	-	-	-
2	5.2	6.2	2.54	-	-	-	-
3	5.2	9.7	2.54	-	-	-	-
4	8.4	5.9	2.54	1.5	-	-	-
5	5.2	5.9	2.54	1.5	7.0	1.6	-
6	5.2	5.9	2.54	1.5	-	-	2.8
7	5.2	5.9	2.54	1.5	10.6	-	-
8	5.2	8.5	-	7.1	-	-	-
9	5.2	7.1	2.54	7.1	-	-	-
10	5.2	10.7	-	7.1	-	-	-

### Female-on-Board Connector

-Top Entry-



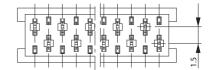
This connector version incorporates the patented AMP Micro-MaTch contact spring system and is designed to be soldered onto PC Boards with a nominal thickness of 1.6 mm.

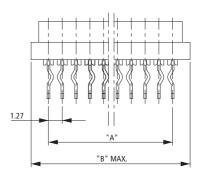
The solder legs are indented, providing firm retention of the connector before and during the soldering operations.

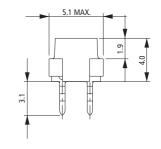
As polarization is accomplished directly between the AMP Micro-MaTch male connectors and the PC Board, this top entry female connector does not have any polarizing features. Therefore, the orientation of the connector on the PC Board is irrelevant.

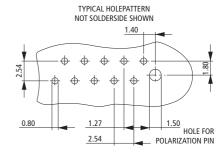
#### No. of Positions **Dimensions mm Part Numbers** 2500 Connectors/Reel 250 Connectors/Box 3.81 215079-4 7-215079-4 6 6.35 9.7 215079-6 7-215079-6 8 8.89 12.2 215079-8 7-215079-8 10 11.43 14.7 1-215079-0 8-215079-0 12 13.97 17.3 1-215079-2 8-215079-2 14 16.51 19.8 1-215079-4 8-215079-4 19.05 22.4 1-215079-6 16 8-215079-6 18 21.59 24.9 1-215079-8 8-215079-8 20 24.13 27.4 2-215079-0 9-215079-0

- 1. Connectors are always sideways mounted onto an adhesive tape.
- 2. Standard packaging quantity is 2500 connectors on a reel with a diameter of 600 mm.
- At additional charge a special packaging option is available: 250 connectors on a reel with a diameter of 250 mm, packed in a dedicated dispenser box.





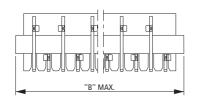


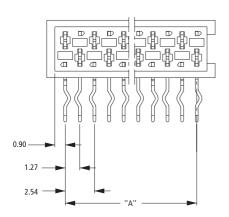


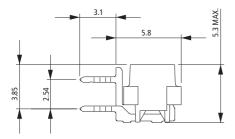
## Female-on-Board Connector -Side Entry-

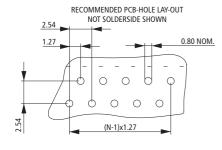
#### Notes:


- 1. Connectors are always sideways mounted onto an adhesive tape.
- 2. Standard packaging quantity is 2500 connectors on a reel with a diameter of 600 mm.
- 3. At additional charge a special packaging option is available: 250 connectors on a reel with a diameter of 250 mm, packed in a dedicated dispenser box.











This connector version is identical to the top entry version with two exceptions:

- The solder legs are parallel to the mating face of the connector instead of perpendicular.
- It's housing is polarized, so that polarization is accomplished directly between the two mating connectors. Proper orientation of the connectors on the PC Board is relevant here.

No. of Positions	Dimensions mm		Part Numbers		
	Α	В	2500 Connectors/Reel	250 Connectors/Box	
4	3.81	7.1	215460-4	7-215460-4	
6	6.35	9.7	215460-6	7-215460-6	
8	8.89	12.2	215460-8	7-215460-8	
10	11.43	14.7	1-215460-0	8-215460-0	
12	13.97	17.3	1-215460-2	8-215460-2	
14	16.51	19.8	1-215460-4	8-215460-4	
16	19.05	22.4	1-215460-6	8-215460-6	
18	21.59	24.9	1-215460-8	8-215460-8	
20	24.13	27.4	2-215460-0	9-215460-0	

### **Female-on-Board Connector**

**Surface Mount Device (SMD)** 

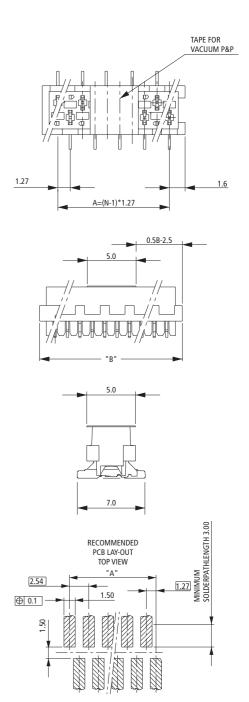


This SMD connector version is designed for standard reflow and infrared solder processes ("FULL SMD"). Polarization is accomplished by the housing, therefor no polarization holes in the PC Board are required.

The contact is designed with an additional spring to compensate for differences in thermal expansion between housing and PCB. Due to this feature, tension on solder joints is prevented.

#### No. of Positions **Dimensions mm Part Numbers** Without vacuum tape With vacuum tape 3.81 188275-4 7-188275-4 6 6.35 9.7 188275-6 7-188275-6 8 8.89 12.2 188275-8 7-188275-8 10 11.43 14.7 1-188275-0 8-188275-0 12 13.97 17.3 1-188275-2 8-188275-2 14 16.51 19.8 1-188275-4 8-188275-4 19.05 22.4 16 1-188275-6 8-188275-6 18 21.59 24.9 1-188275-8 8-188275-8 20 24.13 27.4 2-188275-0 9-188275-0

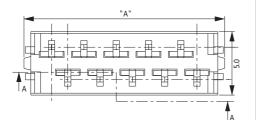
- To enable automatic Pick & Placement, connectors are always packed in embossed tape according EIA481 specification.
- 2. Standard packaging quantity is 900 pcs on a reel with a diameter of 330 mm.
- 3. Connectors are supplied with or without a feature for vacuum Pick & Placement.
- For this connector no additional solder hold down is required.

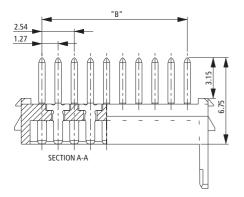


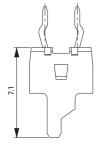
### **Male-on-Board Connector**

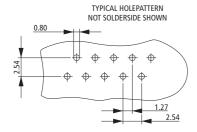
### Notes:


- 1. Connectors are always sideways mounted onto an adhesive tape.
- 2. Standard packaging quantity is 2500 connectors on a reel with a diameter of 600 mm.
- 3. At additional charge a special packaging option is available: 250 connectors on a reel with a diameter of 250 mm, packed in a dedicated dispenser box.












This male connector version is designed to be soldered onto PC Boards with a nominal thickness of 1.6 mm.

The solder legs are indented for firm retention of the connector in the PC Board.

The connector housing features a polarizing pin on one end for proper orientation of this connector version.

No. of Positions	Dimensions mm		Part Numbers	
	Α	В	2500 Connectors/Reel	250 Connectors/Box
4	3.81	7.1	215464-4	7-215464-4
6	6.35	9.7	215464-6	7-215464-6
8	8.89	12.2	215464-8	7-215464-8
10	11.43	14.7	1-215464-0	8-215464-0
12	13.97	17.3	1-215464-2	8-215464-2
14	16.51	19.8	1-215464-4	8-215464-4
16	19.05	22.4	1-215464-6	8-215464-6
18	21.59	24.9	1-215464-8	8-215464-8
20	24.13	27.4	2-215464-0	9-215464-0

### **Male-on-Wire Connector**



For the wire connection, a well-known AMP-LATCH type blade with a single slot is used. The insides of the slots are tin plated for stable and reliable connections.

The connector is supplied with a pre-assembled cover, providing excellent positioning of the ribbon cable before and during the insulation displacement process.

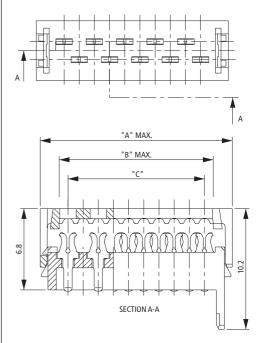
After termination the cover is held in place by each individual contact in addition to two plastic latches at both ends of the connector.

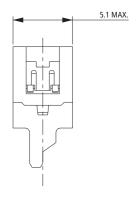
#### No. of Positions **Dimensions mm Part Numbers** 2500 Connectors/Reel 250 Connectors/Box 3.81 215083-4 7-215083-4 11.1 8.0 6.35 215083-6 7-215083-6 8.89 8 3.6 10.5 215083-8 7-215083-8 10 16.2 13.0 11.43 1-215083-0 8-215083-0 8-215083-2 12 18.7 13.97 15.6 1-215083-2 16.51 14 21.3 18.1 1-215083-4 8-215083-4 19.05 16 23.8 20.7 1-215083-6 8-215083-6 18 26.3 23.2 21.59 1-215083-8 8-215083-8 20 28.9 25.7 24.13 2-215083-0 9-215083-0

#### Remark:

The AMP Micro-MaTch Male-on-Wire connector is specifically designed to be disengaged from its counterpart by pulling the cable in the appropriate direction.

- Connectors are always sideways mounted onto an adhesive tape.
- 2. Standard packaging quantity is 2500 connectors on a reel with a diameter of 600 mm.
- 3. At additional charge a special packaging option is available: 250 diameter of 250 mm, packed in a dedicated dispenser box.





### **Paddle Board Connector**

#### Notes:

- 1. Connectors are always sideways mounted onto an adhesive tape.
- 2. Standard packaging quantity is 2500 connectors on a reel with a diameter of 600 mm.
- 3. At additional charge a special packaging option is available: 250 connectors on a reel with a diameter of 250 mm packed in a dedicated dispenser box.

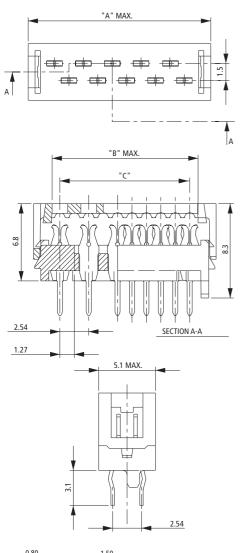


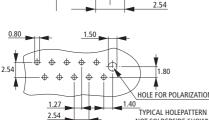
Direct soldering of a ribbon cable onto a PC Board is a very difficult job with the smaller sizes of ribbon cable. If such a permanent cable connection is required, the application can be facilitated by using this connector type.

The Paddle Board connector is applied to the ribbon cable with the same application tooling, available for the termination of the Male-on-Wire connector.

The solder legs are indented and provide mechanical retention of the connector/cable assembly in the PC Board before and during soldering.

This Paddle Board connector version is designed to be soldered onto PC Boards with a nominal thickness of 1.6 mm.






No. of Positions	Dimensions mm		mm	Part Numbers	
	Α	В	С	2500 Connectors/Reel	250 Connectors/Box
4	8.6	5.4	3.81	215570-4	7-215570-4
6	11.1	8.0	6.35	215570-6	7-215570-6
8	3.6	10.5	8.89	215570-8	7-215570-8
10	16.2	13.0	11.43	1-215570-0	8-215570-0
12	18.7	15.6	13.97	1-215570-2	8-215570-2
14	21.3	18.1	16.51	1-215570-4	8-215570-4
16	23.8	20.7	19.05	1-215570-6	8-215570-6
18	26.3	23.2	21.59	1-215570-8	8-215570-8
20	28.9	25.7	24.13	2-215570-0	9-215570-0

### Crimp On Snap In (COSI) Connector

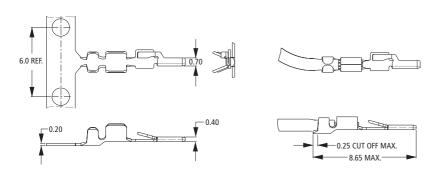
Basic Part No. 338095 + Contacts 338096, 338097



This crimp version for discrete Wire-to-Board applications is fully compatible with all female connectors of the Micro-MaTch family.

Insulation and wire crimp barrel are copies of the well proven AMPLIMITE contacts. After mating with a Micro-MaTch female connector the contacts are fully protected by isolating plastics. Contacts are made of a pretinned Phosforbronze.

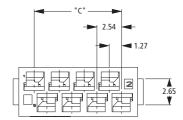
Contacts are supplied in a range for 24-20 AWG and 28-24 AWG. For repair operations an extraction tool is available; PN 734873-1.

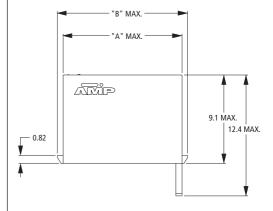


Wire Size Range		Insulation diameter	Partnumber	Partnumber
(mm²)	nm²) (AWG) (mm)		Large reel, 15.000	Small reel, 750
0.08-0.20	28-24	0.76-1.00	338096-1	1-338096-1
0.20-0.50	24-20	1.27-1.52	338097-1	1-338097-1

No. of Positions	Dimensions mm		mm	Part Numbers	Number of pcs/box
	Α	В	С		
4	7.2	8.4	3.81	338095-4	900
6	9.8	10.9	6.35	338095-6	700
8	12.3	13.5	8.89	338095-8	500
10	14.9	16.0	11.43	1-338095-0	450
12	17.4	18.5	13.97	1-338095-2	400
14	19.9	21.1	16.51	1-338095-4	350
16	22.5	23.6	19.05	1-338095-6	300
18	25.0	26.2	21.59	1-338095-8	250
20	27.6	28.7	24.13	2-338095-0	200

- Contacts can be crimped using a G-terminator or mini stipper crimper based applicator.
- 2. For the contacts on strip the standard packaging quantity is 15.000 pcs on a reel with a diameter of 600 mm.
- 3. For repair/service contacts are packaged 750 pcs. Per reel, to be used with handtools.
- The housings are bulk packed in a box with a packaging quantity varying from 200 to 900 pcs per box.








### **Specials**

### - SMC connector - Locking Latch - In-board SMD - Male SMD -


### SMC connector: 100411

This connector type enables a solderless application to the printed circuit board. Contact is made on the surface of the PCB, enabling the use of paperphenol and expoxy boards with both drilled and punched holes. This connector is suitable for both Wire-to-Board as Board-to-Board connections. Because this connector is mounted on the solderside, the components of both PCB's in a parallel Board-to-Board application, will be in the same direction. By this, the stacking of two or more PCB's is possible. Application tooling available on request.




### Locking Latch: 338068/338069/338070

For Wire-to-Board applications this feature provides an audable click during mating. This feature is available for the standard Micro-MaTch female connectors. Cross reference is made by base partnumber: x-338068-x instead of x-215079-x, x-338069-x instead of x-188275-x and x-338070-x instead of x-215460-x (standard large reel packaging only).




### In-board SMD: 188431

This connector is only tooled in 20 position (9-188431-0) and packaged in embossed tape according to EIA481 standards. The connectors are equiped with a feature for vacuum Pick & Placement. It enables the mounting of a PCB with the solderside direct behind e.g. a display. It is also possible to obtain a parallel BTB application with an extreme low PCB distance of 4.2 mm.



#### Male SMD: 338728

This connector enables the possibility to have a full SMD to SMD Board-to-Board application. It mates with all Micro-MaTch female connectors, and will be packaged according EIA 481 standard. Consult Tyco Electronics-AMP for more information.




### **Application Tooling**







and AMP-LATCH applications.



This adapter can be used for Micro-MaTch terminations, together with the pistol handgrip.



Bench press tooling PN 733280-3. This complete tool includes a Micro-MaTch dedicated tool set mounted on the bench press 654173-2.



Bench press PN 91085-2. This basic press is a Bench press tool set PN 733278-2. This tool hand operated version. This press can also be set is designed especially for Micro-MaTch. It fits obtained in a pneumatically operated version; both pneumatically and hand operated press. PN = 91112-3.





COSI Handtooling PN 734870-1. For 24-20 | G-terminator PN 677-499-1. AWG, PN 734870-2 for 28-24 AWG. These dedicated tools can be obtained for services/ repair applications.





Applicators for G-terminator. **PN 677894-1** for AWG 28-24 (PN 338096-1). **PN 677895-1** for AWG 24-20 (PN 338097-1).


### **Application Tooling**



**Semi automatic tooling PN 677410-1.** This tool can be used for Micro-MaTch lead end and for daisy chain assembly applications.



Semi automatic tooling PN 677412-5. For Micro-MaTch only and 1-677412-0 for both Micro-MaTch and AMP-LATCH. This machine can be used for lead end assemblies.



Connector dispensor PN 677463-1. The dispensor accepts the Micro-MaTch standard reels (2500 pcs/reel). It automatically removes the pre-set connector quantity from the reel and drops it in a separate box. Quantity can easily be programmed by the user.

### **Lead Assembly**

It is possible to deliver custom made Micro-MaTch lead assemblies, both cable end assemblies and daisy-chain assemblies, in all positions between 4 and 20 in all required cable lengths. All leads are 100% electrically tested on shortcut and connection before shipment. A flexible 7 stranded cable is used for easy assembly. Special cable on request. For order information contact Tyco Electronics-AMP.



## Sample Box Partnumber: 1377074-1

This box includes samples of all connector types within the Micro-MaTch family, examples of leads, printed circuit boards and a CD-ROM. The CD-ROM includes an electronic version of this catalogue, an animation of the contact principle and CAD files of all connector types.

This sample box is an aid in visualizing the variety of applications where Micro-MaTch can be implemented.



### Tyco Electronics-AMP Worldwide

#### **Americas**

Argentina – Buenos Aires Phone: +54-1-733-2000 Fax: +54-1-717-0988

Phone: +55-11-861-1311 Fax: +55-11-861-0397

Canada – Toronto Phone: +1-905-475-6222 Fax: +1-905-474-5520

Chile – Santiago Phone: +56-2-739-1230 Fax: +56-2-739-1227

Colombia - Bogota Phone: +57-1-231-9398 +57-1-240-3769

Mexico – Mexico City Phone: +52-5-729-0400 Fax: +52-5-361-8545

United States - Harrisburg, PA Phone: +1-717-564-0100 Fax: +1-717-986-7575

**Venezuela** – Caracas Phone: +58-2-986-7774 Fax: +58-2-986-9739

For Latin/South American

Countries not shown Phone: +54-11-4733-2015 Fax: +54-11-4733-2083

### Asia/Pacific

Australia – Sydney Phone: +61-2-9840-8200 Fax: +61-2-9899-5649

Phone: +91-80-841-0200 Fax: +91-80-841-0210

Indonesia – Jakarta Phone: +6221-526-7852 Fax: +6221-526-7856

Phone: +81-44-844-8111 +81-44-812-3207 Korea – Seoul

Phone: +82-2-3274-0535 Fax: +82-2-3274-0524/0531

Phone: +60-3-7053055 Fax: +60-3-7053066

New Zealand – Auckland Phone: +64-9-634-4580 Fax: +64-9-634-4586

Philippines - Makati City Phone: +632-867-8641 +632-867-8661

People's Republic of China

Hong Kong Phone: +852-2735-1628 +852-2735-0243

Shanghai Phone: +86-21-6485-0602 Fax: +86-21-6485-0728

Shunde

Phone: +86-765-775-1368 Fax: +86-765-775-2823

Singapore – Singapore Phone: +65-482-0311 Fax: +65-482-1012

Taiwan - Taipei

Phone: +886-2-2325-0391 +886-2-2325-0398 Fax:

**Thailand** – Bangkok Phone: +66-2-955-0500 Fax: +66-2-955-0505

Vietnam - Ho Chi Minh City Phone: +84-8-8232-546/7 +84-8-8221-443

### Europe/Middle East/Africa

Austria – Vienna

Inside: Phone: +(0222) 277-97-0 Fax: +(0222) 277-97-333

Outside: Phone: +43-1-277-97-0 Fax: +43-1-277-97-333

Belgium – Kessel-Lo Phone: +32-16-352-300 +32-16-352-352

Bulgaria – Sofia Phone: +359-2-971-2152

+359-2-971-2153 Croatia - Zagreb

Phone: +385-1-67-04-46 +385-1-69-16-04 Fax:

**Czech Republic** – Kurim Phone: +420-5-41-162-111 Fax: +420-5-41-162-223

**Denmark** – Viby Phone: +45-86-295-055 Fax: +45-86-295-133

Egypt – Cairo Phone: +20-2-417-76-47 Fax: +20-2-419-23-34

Estonia – Haabneeme Phone: +372-6205-900 +372-6205-980

Finland - Helsinki Phone: +358-9-512-3420 +358-9-512-34250 Fax:

France - Pontoise

Phone: +33-1-3420-8888 Fax: +33-1-3420-8600

AMP Export - Pontoise Phone: +33-1-3420-8383 Fax: +33-1-3420-8609 or +33-1-3420-8662

France SIMEL – Gevrey-Chambertin Phone: +33-3-8058-3200 +33-3-8034-1015

Germany – Bensheim Phone: +49-6251-133-0 +49-6251-133-600

Germany HTS – Neunkirchen

Phone: +49-2247-305-0 Fax: +49-2247-305-122

Great Britain – London Phone: +44-181-954-2356 +44-181-954-6234

Greece - Athens Phone: +30-1-9370-396/397 Fax: +30-1-9370-655

Hungary - Budapest Phone: +36-1-350-8633 +36-1-350-8634

Ireland – Dublin Phone: +353-1-820-3000 +353-1-820-9790 Israel - Tel Aviv

Phone: +972-3-649-1482 Fax: +972-3-648-4041

Phone: +39-011-401-2111 Fax: +39-011-403-1116

Lithuania – Vilnius Phone: +370-2-231-402 Fax: +370-2-231-403

Netherlands – 's-Hertogenbosch Phone: +31-73-6246-246 Fax: +31-73-6212-365

Norway – Nesbru Phone: +47-66-77-8899 Fax: +47-66-77-8855

Poland - Warsaw Phone: +48-22-611-59-30 +48-22-672-47-88

Portugal – Lisbon Phone: +351-21-384-58-90 Fax: +351-21-387-71-72

Phone: +40-1-311-3479 + 3596 Fax: +40-1-312-0574

**Russia** – Moscow Phone: +7-095-926-55-06...09 +7-095-926-55-05

Russia - St. Petersburg Phone: +7-812-325-30-83 Fax: +7-812-325-32-88

**Slovakia** – Banská Bystrica Phone: +421-88-415-20-11/12 Fax: +421-88-415-20-13

**Slovenia** – Ljubljana Phone: +386-61-161-3270 Fax: +386-61-161-3240

South Africa – Midrand Phone: +27-11-314-10-89 Fax: +27-11-314-19-10

**Spain** – Barcelona Phone: +34-93-291-0330 <u>Fax:</u> +34-93-201-7879

**Sweden** – Järfälla Phone: +46-8-580-833-00 Fax: +46-8-580-194-70

**Switzerland** – Steinach Phone: +41-71-447-0447 Fax: +41-71-447-0444 Fax:

**Turkey** – Istanbul Phone: +90-212-281-8181...3 Fax: +90-212-281-8184

Ukraine - Kiev

Phone: +38-044-238-6595 Fax: +38-044-238-6596

Raychem

Fax:

U.S.A. – Menlo Park, CA Phone: +1-800-227-7040

+1-650-361-6900 +1-800-611-2323 +1-650-361-5579

Raychem Asia/Pacific Japan – Kawasaki

Phone: +81-44-900-5110 Fax: +81-44-900-5140

Raychem Europe United Kingdom - Dorcan

Swindon

Phone: +44-1793-528171 +44-1793-572516 Fax:

Automation Services Group, Inc. U.S.A. – West Palm Beach, FL Phone: +1-561-848-6746 Fax: +1-561-848-6444

Micro-MaTch, AMP-LATCH, AMPLIMITE and AMP are trademarks. All other trademarks are the property of their respective owners.

















