.156 MATE-N-LOK Connectors

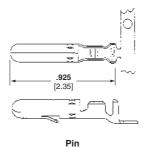
Product Facts

- Positive polarized nylon housings
- Panel mount or free-hanging

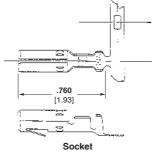
Electronics

- Numbered cavities for easy circuit identification
- Removable, crimp snap-in contacts
- Contacts accept 20-10 AWG wire sizes
- Pin contacts are used in cap housings, socket contacts are used in plug housings
- Not for interrupting current
- Recognized under the Component Program of **Underwriters Laboratories** Inc., File No. E28476
- **■** Certified by Canadian Standards Association File No. LR7189





Used in Caps



Used in Plugs

Contacts

Pin diameter .156 [3.96]

Material and Finish

Contacts-

Brass, Pre-tin plated Stock thickness .018 [.457]

| Wire Size Range AWG [mm²] | Ins. Dia. Range | Contact Part Number | | | | HDM1 | |
|---------------------------------|--------------------|---------------------|-------------|------------|-------------|----------------------------------|-----------------------|
| | | Pin | | Socket | | Applicator | Hand Tool Part No. |
| | | Strip Form | Loose Piece | Strip Form | Loose Piece | Part No. | T dit No. |
| 20-14 [.5-2.0] | .125 max. | 61086-1 | 61251-1 | 61085-1 | 61250-1 | 466462-1 466462-2 466462-3 | 58631-1 |
| 12-10 [3.0-6.0] | .185 max. | 61234-1 | 61253-1 | 61233-1 | 61252-1 | 687765-2 687765-3 | 58632-1 |

¹To be used with appropriate application machine. See pages 201-204 for further information.

Note: All part numbers are RoHS Compliant.



Insertion Tool Part No. 91002-1 (IS 408-7347)



Extraction Tool Part No. 691458-1 (Pins) Part No. 691458-2 (Sockets) (IS 408-4322)

Dimensions are in inches and



.156 MATE-N-LOK Connectors (Continued)

Housings Free-Hanging or Panel Mount

Related Product Data

Contacts—page 203

Product Specification

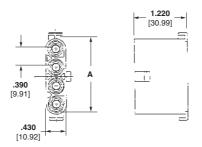
108-8002

Application Specification

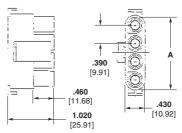
114-1109

Material

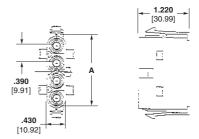
Housings— Nylon, Natural Color Flammability Rating—UL94V-2



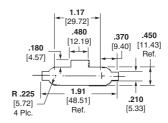
Pin Housing (Cap) Free-Hanging Part Number 794117-1



Socket Housing (Plug) Part Number 794116-1



Pin Housing (Cap) Panel Mount Part Number 794118-1



Panel Mount Cutout

Note: Panel must be punched in the same direction as the housing will be inserted.

| Number of | Α | Plug | Cap | | |
|-----------|----------------------|----------|--------------|-------------|--|
| Circuits | Dim. | riuy | Free-Hanging | Panel Mount | |
| 3 | .048 1.210 | 794412-1 | 794413-1 | _ | |
| 4 | .063 1.590 | 794116-1 | 794117-1 | 794118-1 | |

Note: All part numbers are RoHS Compliant.